

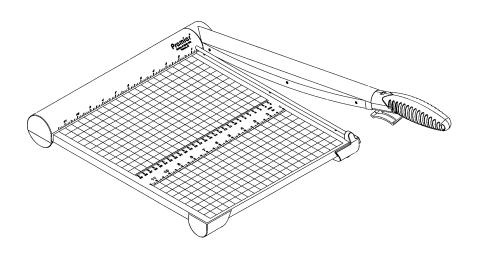
#### T12 PARTS LIST

|   | Part Number | Description            | Qāy. |    | Part Number | Description           | Qty. |
|---|-------------|------------------------|------|----|-------------|-----------------------|------|
| 1 | M-O017903   | LEFT REAR BASE T12/15  | 1    | 8  | M-S004019   | POLY BLADE SCREW      | 6    |
| 2 | M-S004078   | 8 X 7/8 PH PAN HD LR   | 6    | 9  | W-0017812   | 12" BED BLADE         | 1    |
| 3 | M-O017956   | RIGHT REAR BASE T12/15 | 1    | 10 | M-O017902   | T12/15 RIGHT FOOT     | 1    |
| 4 | M-S004065   | #8X5/8 PH PAN HD B/O   | 1    | 11 | M-S030010   | T BUMPER (FOOT)       | 4    |
| 5 | M-O017801   | PÓLY ARM HAND GRIP     | 1    | 12 | M-0017901   | T12/15 LEFT FOOT      | 1    |
| 6 | W-0017811   | 12" CURVED BLADE       | 1    | 13 | M-S004052   | #8 X 1/2 P/P <b>H</b> | 2    |
| 7 | W-0017814   | FINGER GUARD, T12      | 1    |    |             |                       |      |

#### T15 PARTS LIST

|   | Part Humber | Description            | Qty. |    | Part Number | Description       | Oty. |
|---|-------------|------------------------|------|----|-------------|-------------------|------|
| 1 | M-O017903   | LEFT REAR BASE T12/15  | 1    | 8  | M-S004019   | POLY BLADE SCREW  | 8    |
| 2 | M-S004078   | 8 X 7/8 PH PAN HD LR   | 6    | 9  | W-0017822   | 15" BED BLADE     | 1    |
| 3 | M-O017956   | RIGHT REAR BASE T12/15 | 1    | 10 | M-O017902   | T12/15 RIGHT FOOT | 1    |
| 4 | M-S004065   | #8X5/8 PH PAN HD B/O   | 1    | 11 | M-S030010   | T BUMPER (FOOT)   | 4    |
| 5 | M-O017801   | POLY ARM HAND GRIP     | 1    | 12 | M-O017901   | T12/15 LEFT FOOT  | 1    |
| 6 | W-0017821   | 15" CURVED BLADE       | 1    | 13 | M-S004052   | #8 X 1/2 P/PH     | 2    |
| 7 | W-0017824   | FINGER GUARD, T15      | 1    |    |             |                   |      |

# **Premier**SharpCut Paper Trimmers



# **Key Features and Benefits**

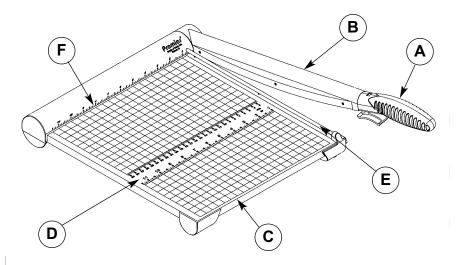
- Heavy-duty 1/2" thick wood base
- Self-sharpening through-hardened high carbon steel blades cut up to 15 sheets
- Permanent 1/2" grid and dual rulers for proper paper alignment
- · Patented automatic blade latch locks with every cutting motion
- Finger guard helps protect the entire blade length
- · Torsion spring counterbalances blade arm
- Non-skid feet

#### **Model Numbers**

T12 - 12" cutting length

T15 - 15" cutting length

MADE IN USA

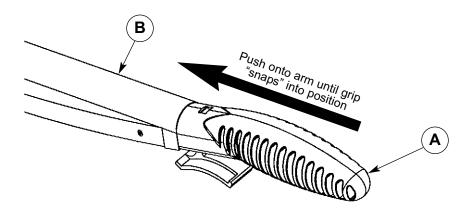


### **Key Components**

- A Hand Grip
- B Blade Arm
- C Wood Base with Molded End Caps
- D Alignment Ruler
- E Finger Guard
- F Paper Guide Ruler

#### **Assembly Instructions**

- 1. Hold the top of the blade arm (B) with one hand, being careful not to touch the blade, and the hand grip (A) with the other hand.
- 2. Slide the hand grip (A) onto the blade arm (B). The tab on the blade arm (B) should snap firmly into the notch on the hand grip (A).
- 3. Place the rubber feet into position on the bottom of the trimmer.



# **Operating Instructions**

- 1. Place the trimmer on a flat, stable surface
- 2. Release the blade latch, which is located on the hand grip (A)
- 3. Lift the blade arm (B) up into cutting position
- 4. Using the rulers or the 1/2" grid, align the paper to the proper position, pushing it up against the paper guide ruler (F).

#### **CAUTION:**

# Keep hands and fingers behind the finger guard (E) at all times, away from the cutting blades

- 5. While holding the paper down with your left hand (to make sure it stays in place), pull down the blade arm (B) to cut.
- 6. Always make sure that the blade arm is completely down and locked when not in use.

#### Safety Information

- Always ensure that the blade arm is fully pushed down, and that the blade latch is engaged, when not in use
- · Never operate the trimmer without the finger guard in place
- Always keep clothing, jewelry, watches, and hair away from the cutting blade
- Keep out of the reach of children
- Do not carry the trimmer by the hand grip or the blade arm

# For Best Cutting Performance

Use Trim-Ease Blade Lubricant for a smoother cut and to help preserve the life of the cutting blade. To order, please contact customer service at the number below and ask for Trim-Ease Blade Lubricant, part number MRS037046.

#### **Customer Service**

**Telephone:** (260) 563-0641 **Fax**: (260) 563-4575

**Email:** info@martinyale.com **Internet:** www.martinyale.com

Address: Martin Yale Industries, Inc.

251 Wedcor Avenue Wabash, IN 46992

Visit **www.martinyale.com** for information on office products, including paper folding machines, punches, letter openers, catalog racks, and computer keyboard drawers.